MONTHLY MEMBERSHIP PROGRESS REPORT

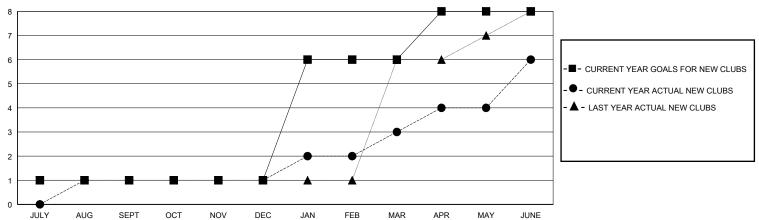
District 3233E2

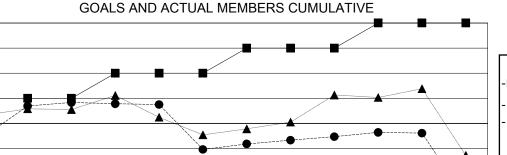
Results as of: 6/30/2024

GMT [.]	I OCATION INDIA	GMT CA

Clubs				Members			
RESULTS FOR 2023-2024				RESULTS FOR 2023-2024			
QUARTER	NEW CLUB GOAL	NEW CLUBS	DROPPED CLUBS	QUARTER MEMB	ER GROWTH NET GOAL	MEMBER GROWTH ACTUAL	DROPPED MEMBERS ACTUAL (including transfers)
JULY/AUG/SEPT	1	1	1	JULY/AUG/SEPT	100	271	156
OCT/NOV/DEC	0	0	9	OCT/NOV/DEC	100	65	247
JAN/FEB/MAR	5	2	2	JAN/FEB/MAR	100	133	67
APR/MAY/JUNE	2	3	0	APR/MAY/JUNE	100	219	437

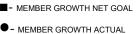
GOALS AND ACTUAL NEW CLUBS CUMULATIVE





JAN

DEC



- ▲ - LAST YEAR MEMBERSHIP ACTUAL

DROPPED CLUBS: 12	
DROPPED MEMBERS	
DECEASED	16
CLUB CANCELLED	110
OTHER	781
OTHER	701
TOTAL	907

AUG

SEPT

OCT

NOV

ш	100 CLUBS OF 172 ADDED 1 OR MORE NEW MEMBERS	GENDER DISTRIBUTION		
		MALE FFMALF	3,960 (74.96%) 1,323 (25.04%)	
		FEMALE	1,323 (23.0470)	
CLICK HERE FOR CUMULATIVE		TOTAL FAMILY U	NIT MEMBERS	1,797
1	MEMBERSHIP DATA			

MAY

JUNE

300 200

100

-100 -200 -300

JULY

FEB

MAR

APR